

Braced Wall Lining Details



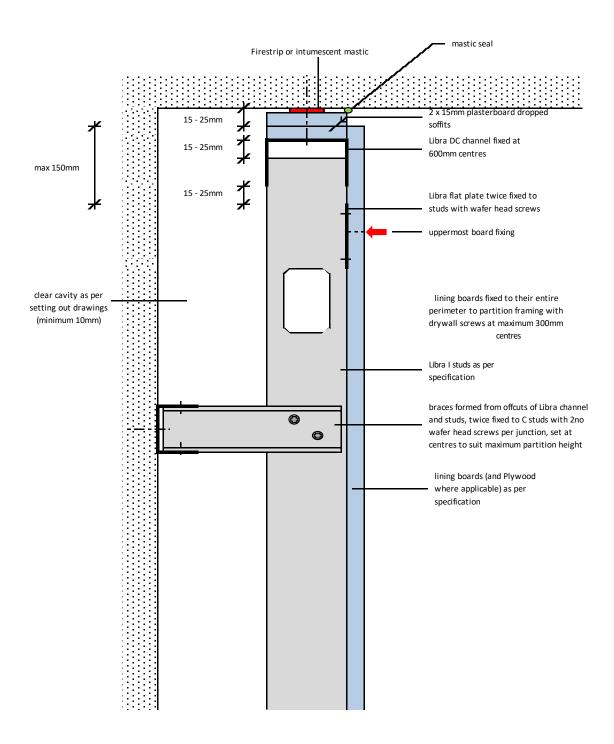
Contents

Metal Stud Partition System (Braced Wall Linings)

ML/TYP/150	15 - 25mm / 30 or 60 minute deflection
ML/TYP/151	15- 25mm / non fire rated deflection
ML/TYP/152	external corner detail
ML/TYP/153	horizontal joint
ML/TYP/154	internal corner detail

ML/TYP/155 base detail

ML/TYP/156 abutment / partition abutment detail



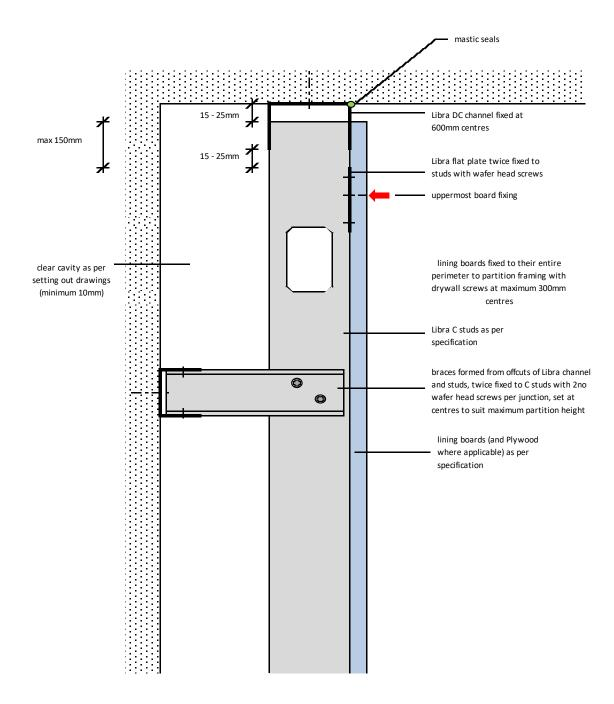
for discussion purposes only / do not scale $\,$



project:		Typical Dotails	
		Typical Details	
initials:	date:	drg no):

ML 03/07/2018

ML/TYP/150



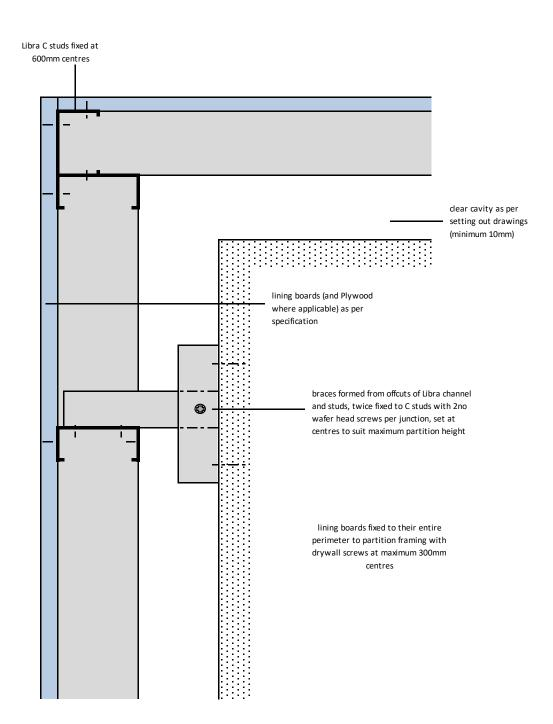
for discussion purposes only / do not scale



project:		
	Typical Details	

ML 03/07/2018

drg no:
ML/TYP/151



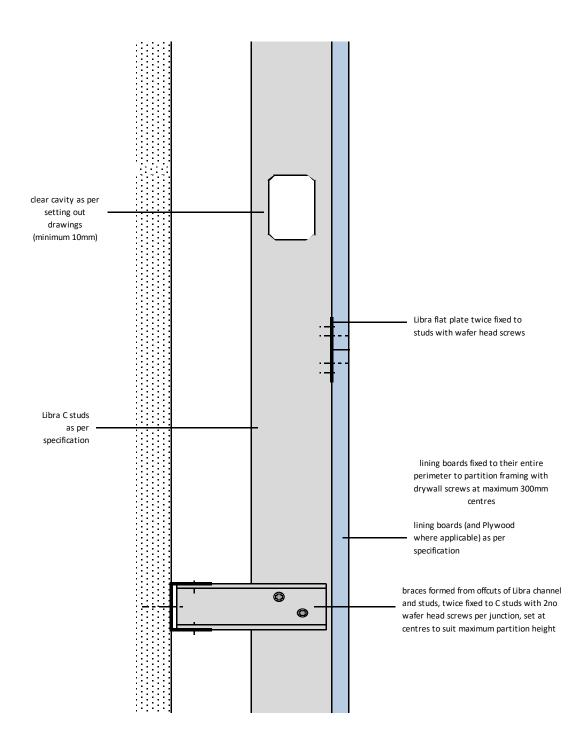
for discussion purposes only / do not scale $\,$



project:		Typical Details	
to to be	I Carre		

ML 03/07/2018

ML/TYP/152



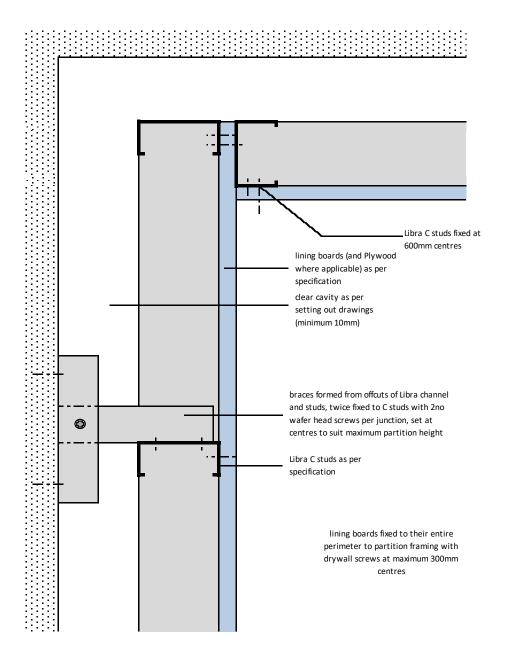
for discussion purposes only / do not scale $\,$



project:		
	Typical Details	

ML 03/07/2018

rg no: ML/TYP/153



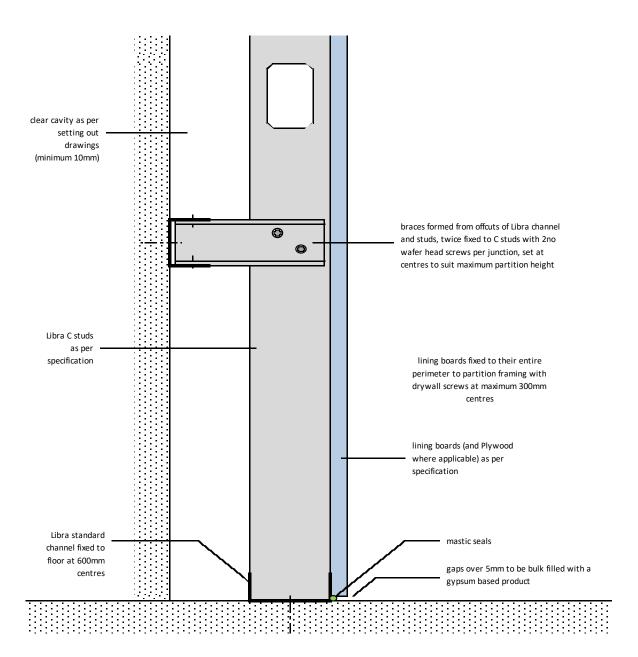
for discussion purposes only / do not scale

ML/TYP/154



project:			
	Typical Det	ails	

03/07/2018

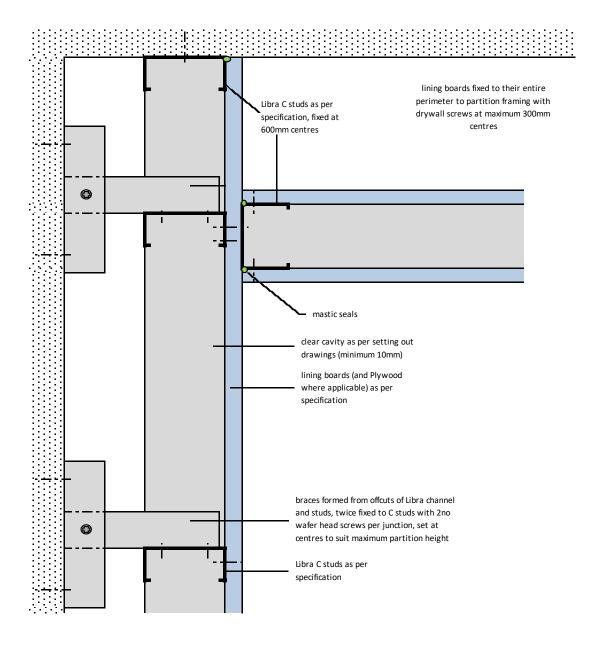


for discussion purposes only / do not scale



project:		
	Typical De	tails
	•	
initials:	date:	drg no:
MI	03/07/2018	ML/TYP/155

03/07/2018



for discussion purposes only / do not scale



project:				_
		Typical Details		
in it in los	data	I dea no	_	Ξ

ML 03/07/2018

ML/TYP/156